## ICR-3232, ICR-3232W

**INDUSTRIAL IOT 4G LTE ROUTER & GATEWAY** 



- + 4G LTE Cat.4 VPN Gateway for Industrial IoT applications
- + Powerful CPU with 1.3 GB storage to host customer SW applications
- +  $2 \times$  SIM with cover, eSIM ready
- + 2× Ethernet 10/100, 1x RS232, 1x RS485 and I/0
- + Optional Wi-Fi 802.11ac using MU-MIMO technology
- + Optional GNSS receiver
- + Robust metal cover with DIN and Wall mount options
- + Operational temperature range from -40 °C to +75 °C
- + Backup real time clock
- + Sleep mode & Power ignition

The ICR-3200 LTE gateway is the perfect way to connect IP or serial devices to a cellular network. Industrial M2M and IoT applications include kiosks, industrial PCs, HMIs, traffic controllers, meters, UPS systems, and much more.

With LTE Cat.4 upload speeds of up to 50 Mbps and download speeds of up to 150 Mbps, the router provides ample bandwidth for high data demand applications such as CCTV or public Wi-Fi hotspots.

In addition to its two independent or switched Ethernet ports, serial ports RS232 and RS485, ICR-3200 has built-in digital I/O connectivity, backup real-time clock and sleep mode support. The device has two SIM readers protected by metallic cover for carrier failover redundancy. As an addition the router is ready to use internal eSIM.

Optional built-in GNSS chipset provides information about the accurate position of the router. An optional built-in Wi-Fi module is also available, with 802.11a,b,g,n,ac modes and M0-MIMO support is appropriate for on-board Wi-Fi transport applications.

The router supports VPN tunnel creation using various protocols to ensure safe communications. The router provides diagnostic functions which include automatic monitoring of the wireless and wired connections, automatic restart in case of connection losses, and a hardware watchdog that monitors the router status.

The ICR-3200 places intelligence at the network edge with an extremely powerful Cortex A8 CPU at 1GHz, 512 MB RAM and 4 GB EMMC FLASH memory in pSLC mode for a long-lifetime and critical industrial applications. 1.3 GB of memory space is allocated for customer SW applications and data. With open Linux platform and wide posibilities of programming customer SW applications in Python, C/C++ or browser-based flow editor Node-RED the ICR-3200 offers a real open development platform for Industrial IoT applications. The Advantech existing app library (User modules) with apps already developed to enhance specific router functionality including industrial protocol conversions and support of IoT platforms such as MS Azure, Cumulocity, ThingWorx and others are supported on the router.

ICR-3200 is easy to install using WebAccess/DMP, a full featured configuration and monitoring tool for mass deployment. The router also supports additional traffic and health monitoring software R-SeeNet.



#### **ORDERING INFORMATION** - Antennas & Power Supplies Sold Separately

MODEL NO ORDER CODES		REGION	2× ETHERNET	RS232 RS485	GNSS	I/O	LTE ANT + DIV	2× SIM	WI-FI 802ac	2x MIMO
	ICR-3232	ANZ	$\checkmark$	$\checkmark$		$\checkmark$	$\checkmark$	$\checkmark$		
	ICR-3232W	ANZ	$\checkmark$	$\checkmark$	$\checkmark$	$\checkmark$	$\checkmark$	$\checkmark$	$\checkmark$	$\checkmark$

° Check availability of another models for various world regions at our corporate website or with your local distributor.

All product specifications are subject to change without notice. ICR3232 - February 25, 2019 10:11 AM info@lucom.de

www.lucom.de

# ICR-3232, ICR-3232W

**INDUSTRIAL IOT 4G LTE ROUTER & GATEWAY** 



#### ACCESSORIES - INCLUDED

DESCRIPTION		
Wall mount kit		
DIN clip	BB-DIN-ICR32	
Serial / 10 connector	BB-CON-ICR32-10	
PWR connector	BB-CON-WR2	
Quick Start Guide		

#### ACCESSORIES - SOLD SEPARATELY

ORDER CODE	DESCRIPTION
BB-GA.110.101111	Antenna LTE, Magnet Mount
BB-TG.10.0113	Antenna LTE, Terminal
BB-AW-A2458G-FSRPK	Antenna Wi-Fi 2.4 & 5.8 GHz
BB-AP-AGNSS-SMA	Ant GPS/GLONASS, magnetic, cable 3m, SMA-M
BB-RPS-v2-WR2-AUS	Wall mount Power Supply 12V/1A, AUS plug
BB-RPS-v2-WR2-EU	Wall mount Power Supply 12V/1A, EU plug
BB-RPS-v2-WR2-UK	Wall mount Power Supply 12V/1A, UK plug
BB-RPS-v2-WR2-US	Wall mount Power Supply 12V/1A, US plug

#### SPECIFICATIONS

NETWORKING	
Network and Routing	DHCP Server, NAT/PAT, VRRP, Dynamic DNS client, DNS proxy, VLAN, QoS, DMVPN, NTP Client/ Server, IGMP, BGP, OSPF, RIP, SMTP, SMTPS, SNMP v1/ v2c/ v3, Backup Routers, PPP, PPPoE, SSL, Port Forwarding, Host Port Routing, Ethernet Bridging, Load Balancing, IPv6 Dual Stack
Security	HTTPS, SSH, VPN tunnels, SFTP, DMZ, Firewall (IP Filtering, MAC address filtering, Inbound and outbound Port filtering)
VPN Tunnelling	Open VPN client and server and P2P, L2TP, PPTP, GRE, EasyVPN, IPSec with IKEv1 and IKEv2
Configuration	Web server, SSH, Four configuration switchable profiles, Automatic configuration update from server, Backup configuration, Restore configuration
Firmware Management	Automatic firmware updates from the server, locally via LAN or remotely via WAN (HTTP, HTTPS), Over-the-Air cellular module firmware updates
Diagnostic	One CLICK report - current configuration / factory identification / system log / kernel log / reboot log / routing table, Remote diagnostics possible via SSH
Status	Network Status, DHCP Status, IPSec Status, Statistics history for last 60days
Log	System Log, Reboot Log, Kernel Log
Controlling and Diagnostic	SMS, SNMP v1/v2c/v3, Statuses
Event Engine	StartUp script & Up/Down script (Bash, Python), Digital Input, Network Parameters, Data Usage, Timer, Power, Device Temperature. Report Types: SMS, email, SNMP Trap
Industrial Protocols	Modbus RTU/TCP gateway, IEC 60870-5-101 to 104 gateway, DF1, DNP3
Applications Development	Open Linux, Python, BASH, C/C++, Node-RED

PORTS, LED, ANTENNAS		CPU, MEMORY		
2× Ethernet	RJ45, 10/100 Mbps	J45, 10/100 Mbps CPU power 2 DMIPS per		
2× SIM	Mini SIMs (2FF)	RAM	512 MB	
LED indicators	PWR, SIGNAL, DAT, SIM1, SIM2, USR, ETH	Flash memory	Flash memory 2× 256 MB FW   512 MB - User data storage   838 MB - Space for User Modules	
2× ANT	SMA connectors			
GNSS (GPS, GLONASS) - *optional	SMA connector			
2× MIMO WiFi antenna - *optional	R-SMA connector	MECHANICAL		
1	(10 May Tarminal black)	Metal case, Metal DI	V rail, Wall mount kit	Metal
1× RS232, 1× RS485	(10-Way Terminal block)	Enclosure Dimension	S	55 x 97 x 125 mm (150mm i
1/0	1x Digital Input (On Voltage: 2.7V to 36VDC) 1x Binary Output (10-Way Terminal block)		ut WiFi - ICR3241	477 g
		Weight version with V	Weight version with WiFi - ICR-3241W	

CELLULAR MODUL	E PARAMETERS			
LTE parameters	LTE: Cat.4, 3GPP E-UTRA Release 11 FDD frequencies: 700 MHz (B28), 850 MHz (B5), 900 MHz (B8), 1700 MHz (B4), 1800 MHz (B3), 1900 MHz (B2), 2100 MHz (B1), 2600 MHz (B7) TDD frequencies: 2300 MHz (B40) LTE FDD bit rates: 150 Mbps (DL) / 50 Mbps (UL) LTE TDD bit rates: 130 Mbps (DL) / 35 Mbps (UL) Supported bandwidths: 1.4 MHz, 3 MHz, 5 MHz, 10 MHz, 15 MHz, 20 MHz	TD-SCDMA parameters	Supported frequencies: 850 MHz, 900 MHz, 1900 MHz, 2100MHz Bit rates: 4.2 Mbps (DL) / 2.2 Mbps (UL)	
HSPA+ parameters	HSPA: 3GPP R8 DC-HSPA+ Supported frequencies: 850 MHz, 900 MHz, 1900 MHz, 2100 MHz Bit rates: 42 Mbps (DL) / 5.76 Mbps (UL)	EDGE parameters	Supported frequencies: 800MHz, 900 MHz, 1800 MHz, 900MHz Data throughput: max. 236.8 kbps	
UMTS parameters	Supported frequencies: 850 MHz, 900 MHz, 1900 MHz, 2100 MHz Bit rates: 384 kbps (DL) / 384 kbps (UL)	GPRS parameters	Supported frequencies: 800MHz, 900 MHz, 1800 MHz, 900MHz Data throughput: max. 85.6 kbps	



# ICR-3232, ICR-3232W

**INDUSTRIAL IOT 4G LTE ROUTER & GATEWAY** 



#### **SPECIFICATIONS · CONTINUED**

POWER, CONSUMPTION, ENVIRONMENTAL, IP COVER			
Power Supply	9–36VDC (2-Way Terminal block)		
Power Consumption with WiFi - Idle / Average / Peak / Sleep Mode	2.5 / 4 W / 11 W / 10 mW		
Temperature Range – Operating / Storage	-40 to +75 °C / -40 to +85 °C		
Humidity – Operating / Storage (noncondensing)	0 to 95 % / 0 to 95 %		
Cold Start	-40 °C		
Operating Altitude	2000 m / 70 kPa		
Enclosure Rating	IP30		
Grounding screw			

WI-FI	
Antenna Connector	2× R-SMA – 50 Ohms (MU-MIMO)
Supported WiFi Band	2.4 GHz to 2.495, 5.15 GHz to 5.825 GHz
Standards	IEEE 802.11ac Wave 2, 802.11d, 802.11e, 802.11h, 802.11i, 802.11r
Security - Standards	WEP, WPA, WPA2
Security - Encryption	WEP, TKIP, AES
Security - EAP Types	EAP-FAST, EAP-TLS, EAP-TTLS, PEAP-GTC, PEAP-MSCHAPv2, PEAP-TLS, LEAP
WiFi Standards	802.11a, 802.11b, 802.11g, 802.11n, 802.11ac Wave 2 WPA Enterprise, WPA2 Enterprise
Type of Device	Access point, station

STANDARDS AND REGULATIONS		
Radio	AS/CA S0242, AS/NZC 4268	
EMC	IEC 61000-6-2, IEC 61000-6-3	
Safety	UL/EN/AS/NZS 62368-1	
	National RCM	

GNSS specifications		
Antenna	50ohm - active	
Protocols	NMEA 0183	
GNSS Systems	GPS, GLONASS, BeiDou, Galileo, QZSS	
Frequency	GPS/Galileo/0ZSS: 1575.42±1.023MHz GLONASS: 1597.5 – 1605.8MHz BeiDou: 1561.098±2.046MHz	
Sensitivity (autonomous)	Tracking: -157dBm Reacquisition: -157dBm Cold start: -146dBm	
Acquisition time (autonomous)	Hot start: 2.5 s Warm start: 26 s Cold start: 35 s	
Accuracy	< 1.5m	

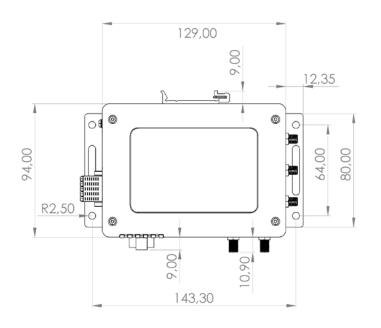


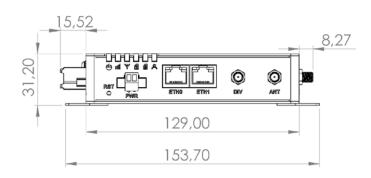
# ICR-3231, ICR-3231W

**INDUSTRIAL IOT 4G LTE ROUTER & GATEWAY** 

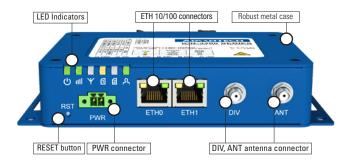


#### MECHANICAL DRAWING

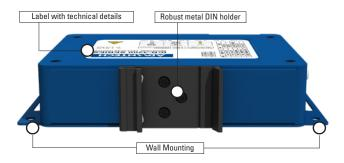




### **FRONT VIEW**



## **REAR VIEW**



### **LEFT SIDE VIEW**

26-03-

AD\ANTECH



### **RIGHT SIDE VIEW**

